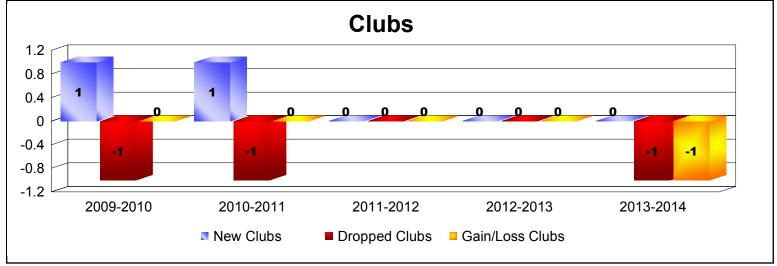
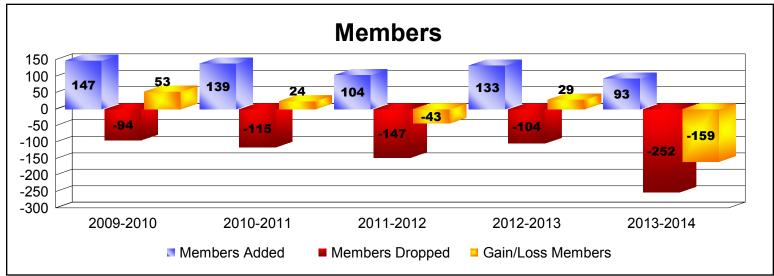
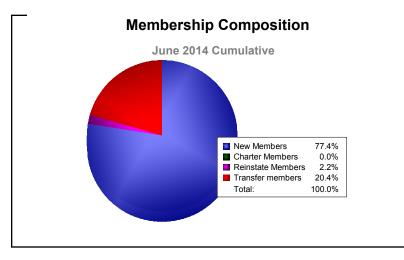
District 14 E

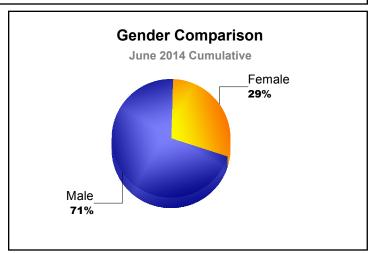
As of June 2014 Cumulative

Year	New Clubs	Dropped Clubs	Gain/ Loss Clubs	New Members	Charter Members	Reinstate Members	Transfer Members	Total Member Added	Total Members Dropped	Gain/ Loss Members
2009-2010	1	-1	0	112	33	1	1	147	-94	53
2010-2011	1	-1	0	91	44	4	0	139	-115	24
2011-2012	0	0	0	93	0	2	9	104	-147	-43
2012-2013	0	0	0	112	8	12	1	133	-104	29
2013-2014	0	-1	-1	72	0	2	19	93	-252	-159
Average	0	-1	0	96	17	4	6	123	-142	-19









MBR0065 Page 1 of 1 9/2/2014 12:28:34PM